2023 BUDGET REVIEW

Village Of Fall River



Budget Comparison

| | 2022 | 2023 |
|-------------------------|---------------------|---------------------|
| Total budget | \$1,310,694 | \$1,373,434 |
| Local property tax levy | \$806,618 | \$816,933 |
| Net new construction | \$1,958,800 (1.16%) | \$2,261,400 (1.26%) |
| Village mill rate | .0045412354 | .0045777071 |
| Equalized value | \$179,060,400 | \$199,016,700 |
| Assessed value | \$177,997,000 | \$179,553,000 |
| Assessment ratio | 99.41% | 90.55% |

TID #5

- Created in 2020
- Base value \$18,910,700
- 2021 TID equalized value \$19,289,100
- 2022 TID equalized value \$20,123,300
- 2021 increment \$6,496
- 2022 increment \$19,097

2023 Budget Highlights –

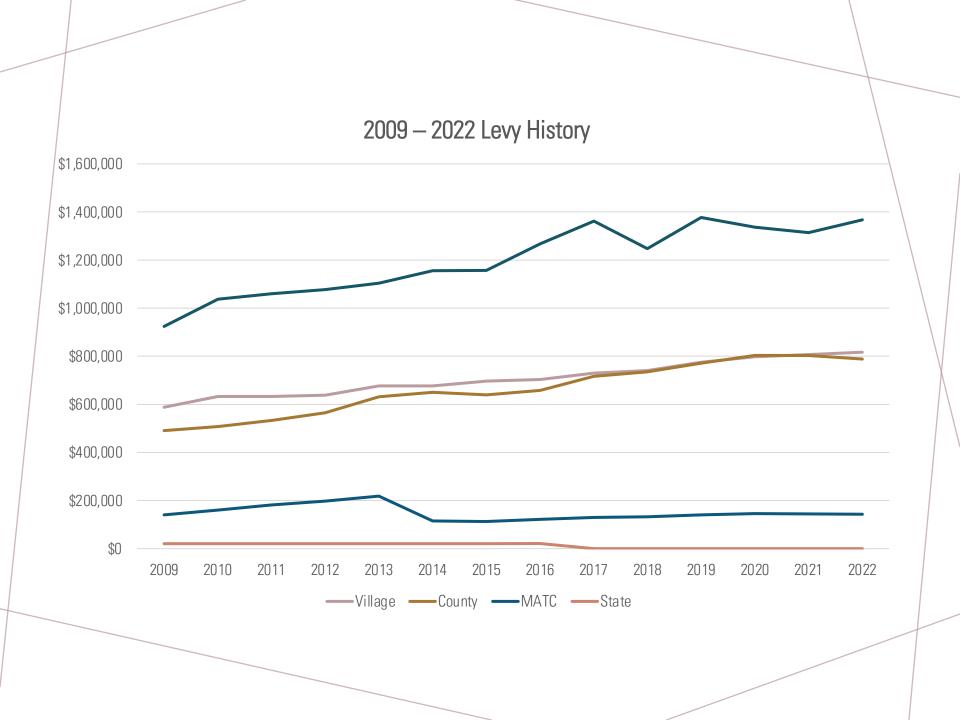
Revenue

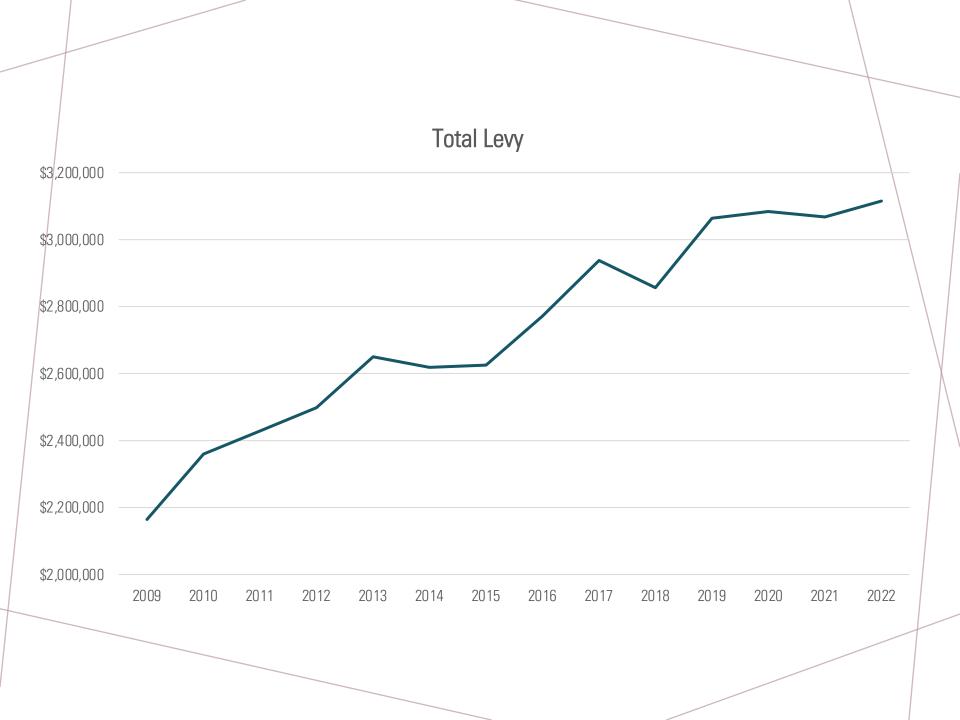
- "Standard" levy limit \$10,300 increase
- TID increment \$19,100
- Special assessments
 \$7,000 increase (CHS project)
- Municipal citation revenue \$6500 increase

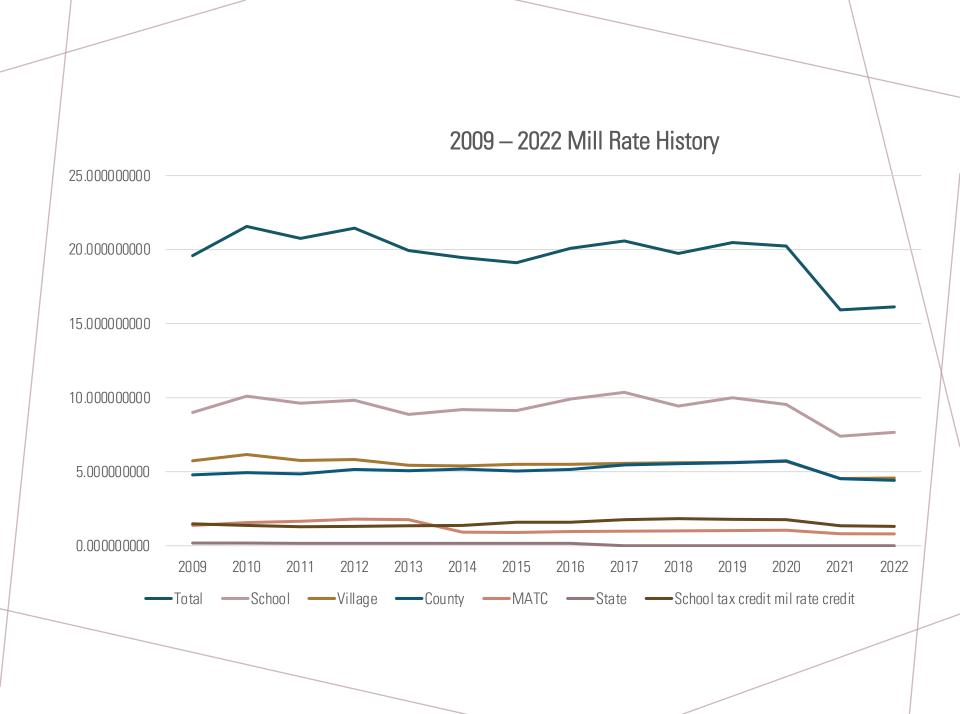
2023 Budget Highlights–

Expenses

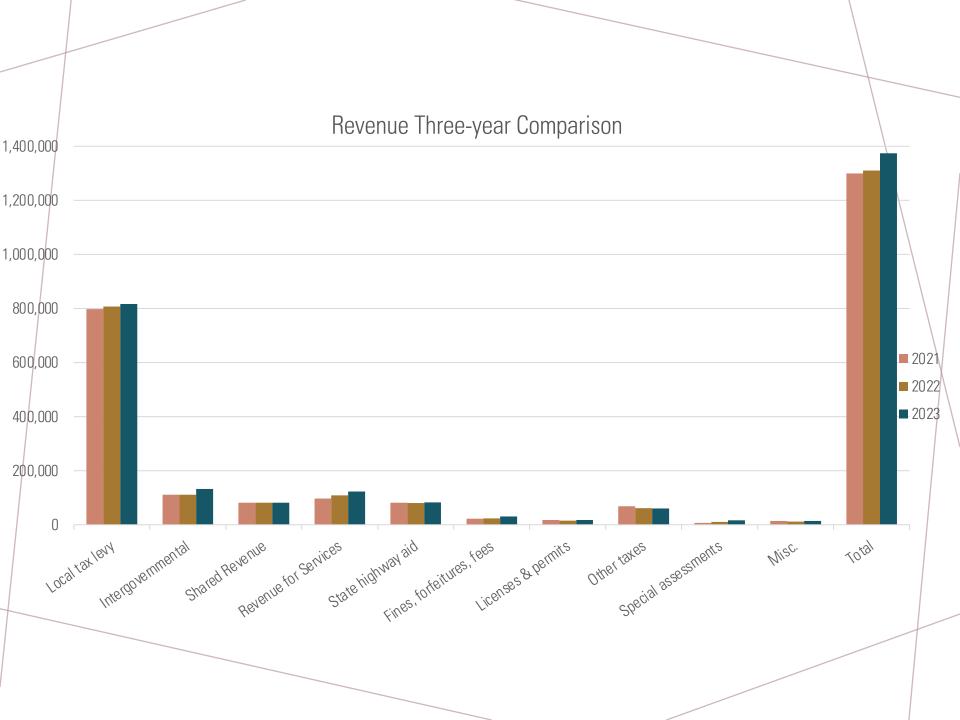
- Additional FT police officer
 \$70,000 increase (wages & benefits)
- PT police
 \$8,000 decrease
- CHS debt payment
 \$41,300 Streets & storm portion
- Hwy. 16 Welcome Sign \$12,000
- DPW wage allocation
 50% V / 25% W / 25% S











Expense Three-year Comparison

